

DR. VIRENDRA SWARUP EDUCATION CENTRE, UNNAO

CLASS - 2

SUMMER HOLIDAY HOMEWORK



NOTE - * Summer holidays will begin from Wednesday i.e. 21.5.25

* School will reopens on Wednesday i.e. 2. 7. 25

KEEP YOUR CHILD BRAIN ACTIVE OVER BREAK

WITHOUT THEM KNOWING THEY ARE DOING

HOMEWORK

GENERAL INSTRUCTIONS:

- All the work should be done in worksheet itself.
- Mention the name and date on each worksheet.
- All the work done should be handed over to the respect is subject teachers when the school reopens.

NOTE – All the work should be done in worksheet itself

Dr. Virendra Swarup Education Centre, Unnao Holiday Homework -2025- 2026

MENTAL MATHS

Do page no. 16, 17, 18, 19, 20, 21, 22, 23


TIME - TO - WRITE

Do page no. 7, 8, 9, 10, 11, 12, 13, 14, 15, 16, 17, 18, 19, 20, 21, 24, 25, 26, 27, 28, 29, 3

ENGLISH


*Reading enhance our language skills and develops fluency, allowing us to express our thoughts and ideas better. Reading is an excellent habit.

We recommend you to read any of the following stories –













Dr. Virendra Swarup Education Centre, Unnao English Holiday Homework -2025- 2026

Class -2	Date-
Name	
Creative Expression	
$\underline{\textit{Holiday Scrapbook}}$: Create a scrapbook with photos and captions about experiences.	t your summer holiday
<u>Story Writing</u> : Write a short story using your creativity, and draw a sketo	ch of the main character.
OR	
Create a dictionary with 10 pictures of objects and their names and a ser	ntence.
1. Choose a Theme : Select a theme for your picture dictionary, such as "Food".	'Summer", "Animals", or
2. Collect Pictures : Gather pictures or drawings of 10 objects related to	your theme.
3. Label the Pictures: Write the name of each object below its picture.	
4. Add a Sentence: Write a short sentence about each object, describing for.	what it is or what it's used
5. Organize the Dictionary: Arrange the pictures and sentences in alphab	etical order.
Example:	
Theme: Summer	
Picture 1:Sun	
Label:Sun	
Sentence: The sun shines brightly in the sky during summer.	

Picture 2: Ice Cream

Label: Ice Cream

Sentence: Ice cream is a cool treat for hot summer days.

Requirements:

- Use colorful pictures or drawings.
- Write neat and clear labels and sentences.
- Make sure the dictionary is well-organized and easy to read.

Tips:

- Use a scrapbook or a notebook to create your picture dictionary.
- Be creative with your pictures and sentences!
- Have fun learning new words and their meanings.

Dr. Virendra Swarup Education Centre, Unnao Social Studies Holiday Homework 2025-26

Class - 2. Sec	Date:
Name	
Types of Houses Collage	
<u>Objective</u> : To identify and illustrate diffe	erent types of houses.
<u>Materials</u> :	
- Magazines or printed pictures	
- Scissors	
- Glue	
- Chart paper	
<u>Instructions</u> :	
1. Collect pictures of different types of	f houses (e.g., apartments, bungalows, huts).
2. Cut out the pictures and glue them	onto a chart paper.
3. Label each type of house.	

Writing Task: Write a short description (2-3 sentences) about each type of house you included in

your

Clothes We Wear

Clothes and Their Uses

- Objective: To match clothes with their uses.

Materials:

- Chart paper
- Markers or colors

Instructions:

- 1. Draw or write about different types of clothes and their uses (e.g., school uniform, party dress).
 - 2. Match each type of clothing with its appropriate occasion.

<u>Writing Task</u>: Write a short description (2-3 sentences) about each type of clothing and when it's worn.

Dr. Virendra Swarup Education Centre, Unnao Computer Holiday Homework 2025-2026

Class-2 Sec	Date-
Name	

Paste the images of any 3 types of computers on A-4 size paper. Write 2 lines on each.



Dr. Virendra Swarup Education Centre, Unnao Maths Holiday Homework 2025-2026

Class-2 Sec. ____ Date-

Name-____

MULTIPLICATION



Name Date

CHRISTMAS SQUARE ADDING PUZZLE 2A

Each picture below has a value shown in the boxes below.





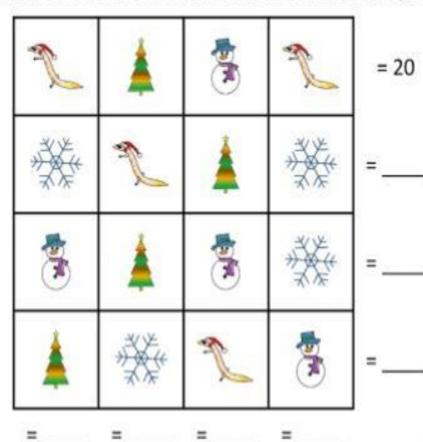






4

Work out the total of each horizontal and vertical line of the puzzle.



Dr. Virendra Swarup Education Centre, Unnao Science Holiday Homework 2025-2026

Class-2 Sec	Date-		
Name			

Body Parts Fill in the Blanks

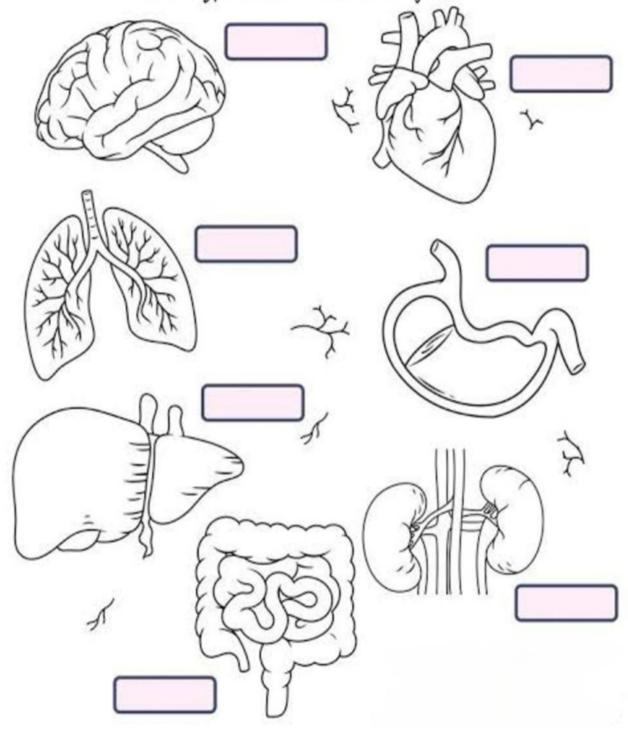
Directions: Read the sentences below. Fill in the blanks with the body parts words below.

nose	mouth	eyes	ears
hands	legs	feet	chin
	knee	fingers	

1. I smelled the apple with my			
2. He put the berry in his	to taste it.		
3. My were t	rired after running all day.		
4. She washed her	before she ate dinner.		
5. I counted 10	on both hands.		
6. My food dripped down my	as I was eating.		
7. My were wide o	open and I could see everything.		
8. I was not wearing socks, so my	were smelly.		
9. The music was so loud my	were ringing.		
10. I tried to bend my leg, but my	was hurting.		

INSIDE THE BODY

Identify and color the internal organs.



Dr. Virendra Swarup Education Centre, Unnao Hindi Holiday Homework 2025-2026

Class-2 Sec	Date-
Name	

- प्रश्न 1). आ से औ तथा ऋ, चंद्रबिंदु की मात्रा का पयोग करके पांच पांच शब्द बनाइये।
- प्रश्न 2). पेड़ का चित्र बनाते हुए उस पर 10 वाक्य लिखिए। उन वाक्यों में आये हुए संज्ञा सवड़ों को छाँटकर अलग लिखिए।
- प्रश्न 3). पाठ्य पुस्तक मुक्तांजली के पाठ " कलाकार बना मंत्री" के 10 कठिन शव्द छाँटकर उन पर वाक्य बनाइये।

(नोट – सभी कार्य अलग अलग A4 शीट में किया जाएगा।)

